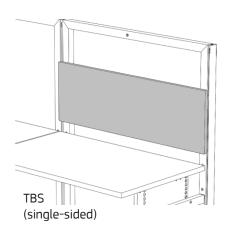
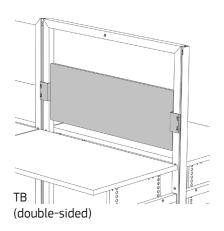
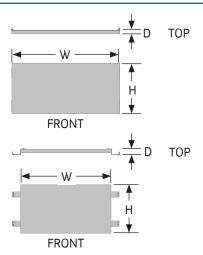
STORAGE AND DISPLAY

Tackboards	-
Pegboards	;
Magnetic White Boards	ļ
Storage Cabinets)
Pedestals, Hanging and Mobile)
Pencil Drawer 7.7	,
Accessory Mounting Brackets	}
Utility Dispenser Mounting Bracket 7.9)
Accessory Rails	.0
Accessory Rail Dispenser Bracketry	.1
Accessory Rail Dispenser Boxes and Bins	.2
Accessory Rail Baskets	.3
Accessory Rail Hooks	.4
Accessory Rail Shelves and Organization Tools 7.1	.5









TACKBOARDS

- Tackboards provide for the display of notes, prints, drawings and other items in workstations.
- Opposite side of Single-Sided Tackboards are finished with cardboard backers.
- Double-Sided Tackboards mount within the openings of UltraFrames and ErgoStat® Riser Frames with color matched brackets. Fabric encases the core material for a frameless appearance.

NOTES —

- » Double-Sided Tackboards cannot be mounted to solid panels.
- » Two Single-Sided Tackboards cannot be mounted level with each other in a corner condition. Two Double-Sided Tackboards can be mounted in a corner condition.
- » Customer's Own Material (COM) is accepted. Consult factory.

How to Specify

Step 1. Product Number

TBS15 Tackboard, single-sidedTB15 Tackboard, double-sided

Step 2. Width

24 24" wide **30** 30" wide **36** 36" wide

48 48" wide **60** 60" wide

Step 3. Bracket Paint Finish

Double-Sided Tackboards only

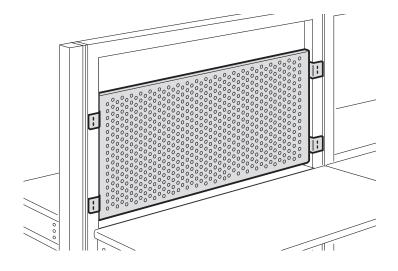
AWArctic WhiteGLGrey Light SmoothASArgent SilverGTGrey Light TextureBKBlackNWNeutral WhiteBTBlack TextureSTSand Texture

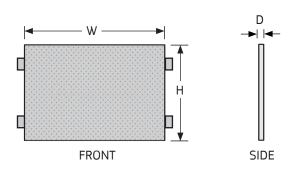
Step 4. Fabric color

Standard Fabrics

A2035 Angora A2079 Graphite
A2053 Asteroid M040 Limestone
A2047 Eucalyptus M024 Subway
A2084 Geranium A2691 Waterfall

Product		He	ight	W	idth	De	epth	We	eight
Number	Description	in.	[mm]	in.	[mm]	in.	[mm]	lb.	[kg]
TBS1524	Single-sided	15 ½	394	24	610	1	25	4	1.8
TBS1530	Single-sided	15 ½	394	30	762	1	25	5	2.3
TBS1536	Single-sided	15 ½	394	36	914	1	25	6	2.7
TBS1548	Single-sided	15 ½	394	48	1219	1	25	7	3.2
TBS1560	Single-sided	15 ½	394	60	1524	1	25	8	3.6
TB1524	Double-sided	15	381	24	610	1	25	7	3.2
TB1530	Double-sided	15	381	30	762	1	25	9	4.1
TB1536	Double-sided	15	381	36	914	1	25	11	5.0
TB1548	Double-sided	15	381	48	1219	1	25	14	6.4
TB1560	Double-sided	15	381	60	1524	1	25	20	9.1
Rev 01/13/25									





PEGBOARDS

- Pegboards provide for the display of tools and work aids in workstations.
- Pegboards are formed of steel and feature 1/8" dimpled holes.
- Pegboards mount within the openings of UltraFrames and ErgoStat® Riser Frames with four brackets.
- · Load capacity 100 lbs. evenly distributed.

— NOTES —

- » Pegboards are single-sided; items cannot be hung from the opposite side.
- » Pegboards cannot be mounted to solid Panels.
- » Two Pegboards can be mounted back-to-back in a single frame opening. Pegboards cannot be mounted back-to-back with Double-Sided Tackboards or Magnetic White Boards.

How to Specify

Step 1. Product Number

PB24

Step 2. Width

24 24" wide **30** 30" wide **36** 36" wide

48 48" wide **60** 60" wide

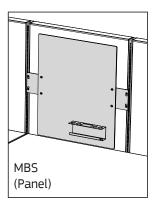
Step 3. Paint Color Code

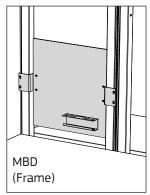
STANDARD

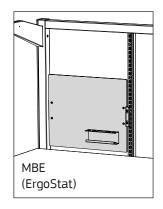
AWArctic WhiteGLGrey Light SmoothASArgent SilverGTGrey Light TextureBKBlackNWNeutral WhiteBTBlack TextureSTSand Texture

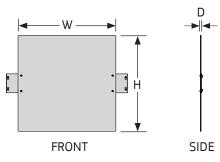
Product	Description	Н	Height		Width		Depth		eight
Number	Description	in.	[mm]	in.	[mm]	in.	[mm]	lb.	[kg]
PB2424	Pegboard	24	610	18 ¼	464	3/4	19	9	4.1
PB2430	Pegboard	24	610	24 1/4	616	3/4	19	13	5.9
PB2436	Pegboard	24	610	30 ¼	768	3/4	19	15	6.8
PB2448	Pegboard	24	610	42 ¼	1073	3/4	19	20	9.1
PB2460	Pegboard	24	610	54 ¼	1378	3/4	19	25	11.3

Rev 6/12/24









MAGNETIC WHITE BOARDS

- Each board provides a white erasable writing surface and magnetic capability on either one or two sides of the workstation.
- Frame-mount and ErgoStat® White Boards mount within the opening of UltraFrames and ErgoStat Riser Frames with two colormatched brackets (MBS, MBD) and one color-matched bracket (MBE).
- Frame-mount board brackets allow for boards to be mounted centered or flush with one side of the frame.
- Each White Board includes a color-matched magnetic marker tray and color-matched bracket/s.

— NOTES —

- » Frame-Mount White Boards cannot be mounted to solid Panels.
- » ErgoStat Magnetic White Boards can only be mounted on Riser Frames.

How to Specify

Step 1. Product Number

MBS24 Magnetic White board, panel-mount
 MBD24 Magnetic White board, frame-mount
 MBE18 Magnetic Whiteboard, ErgoStat

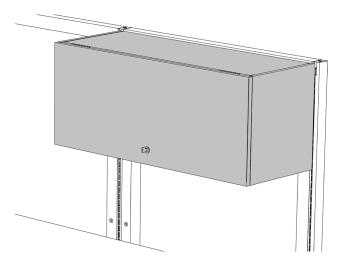
Step 2. Width

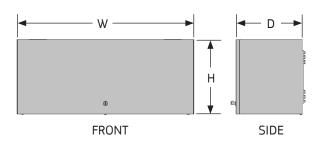
24 24" wide **30** 30" wide **36** 36" wide **48** 48" wide **60** 60" wide

Step 3. Paint Color Code

AWArctic WhiteGLGrey Light SmoothASArgent SilverGTGrey Light TextureBKBlackNWNeutral WhiteBTBlack TextureSTSand Texture

PRODUCT	DESCRIPTION	HEI	GHT	WII	DTH	DE	PTH	WEI	GHT
NUMBER	DESCRIPTION	IN.	[MM]	IN.	[MM]	IN.	[MM]	LB.	[KG]
MBS2424	Magnetic white board, panel-mount	23 ¾	603	18 ¼	464	0	4	5	2
MBS2430	Magnetic white board, panel-mount	23 ¾	603	24 1/4	616	0	4	6	3
MBS2436	Magnetic white board, panel-mount	23 ¾	603	30 1/4	768	0	4	6	3
MBS2448	Magnetic white board, panel-mount	23 ¾	603	42 1/4	1073	0	4	7	3
MBS2460	Magnetic white board, panel-mount	23 ¾	603	54 1/4	1378	0	4	9	4
MBD2424	Magnetic white board, frame-mount	23 ¾	603	18 ¼	464	0	4	9	4
MBD2430	Magnetic white board, frame-mount	23 ¾	603	24 1/4	616	0	4	12	5
MBD2436	Magnetic white board, frame-mount	23 ¾	603	30 ¼	768	0	4	15	7
MBD2448	Magnetic white board, frame-mount	23 ¾	603	42 1/4	1073	0	4	17	8
MBD2460	Magnetic white board, frame-mount	23 ¾	603	54 ¼	1378	0	4	20	9
MBE1824	Magnetic whiteboard, ErgoStat	17 ¾	451	20 1/4	514	0	4	4	2
MBE1830	Magnetic whiteboard, ErgoStat	17 ¾	451	26 ¼	667	0	4	4	2
MBE1836	Magnetic whiteboard, ErgoStat	17 ¾	451	32 1/4	819	0	4	5	2
Rev 02/25/2	5								





STORAGE CABINETS

- Storage Cabinets provide secure storage in workstations.
- Steel assemblies each include two shelf ends, a bottom shelf, one door unit including top and a back panel.
- Doors retract above the top panel and are equipped with individual key locks for security.
- Storage cabinets meet or exceed ANSI-BIFMA standards for safety and reliability.

NOTES —

» Storage Cabinet doors are keyed randomly and differently from the other. Contact factory for other keying options. Available key numbers are UM226 thru UM425.

How to Specify

Step 1. Product Number

SCA

Step 2. Width

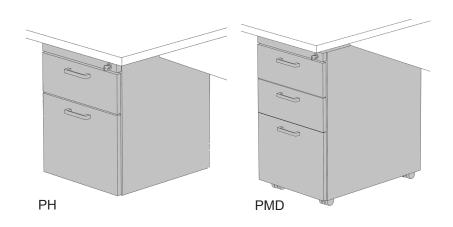
24 24" wide **30** 30" wide **36** 36" wide

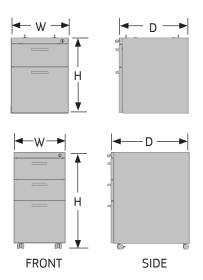
48 48" wide **60** 60" wide

Step 3. Paint Color Code

AWArctic WhiteGLGrey Light SmoothASArgent SilverGTGrey Light TextureBKBlackNWNeutral WhiteBTBlack TextureSTSand Texture

Product	Description	Н	eight	W	idth	Depth		We	ight
Number	Description	in.	[mm]	in.	[mm]	in.	[mm]	lb.	[kg]
SCA24	Storage cabinet	15	381	24	610	13 ½	343	38	17.2
SCA30	Storage cabinet	15	381	30	762	13 ½	343	42	19.1
SCA36	Storage cabinet	15	381	36	914	13 ½	343	49	22.2
SCA48	Storage cabinet	15	381	48	1219	13 ½	343	58	26.3
SCA60	Storage cabinet	15	381	60	1524	13 ½	343	68	30.8
Rev 01/16/20									





PEDESTALS, HANGING AND MOBILE

- · Double-wall drawer fronts and drawer sides.
- Drawers feature ball-bearing slides with quick disconnect and antirebound features (full-extension slides on file drawers, ¾ extension on box drawers).
- Pedestals meet or exceed ANSI-BIFMA standards for safety and reliability.
- Mobile Pedestals include two front locking black casters, two rear non-locking black casters and have a solid metal top.
- Load capacity up to 50 lbs. per drawer; not to exceed 150 lbs. per unit.

NOTES —

- » Other drawer depths available; consult factory.
- » Pedestal drawers are keyed randomly and differently from the other. Contact factory for other keying options. Available key numbers are UM226 thru UM425.

How to Specify

Step 1. Product Number

PH Ped, HangingPMD Ped, Mobile

Step 2. Drawer Configuration

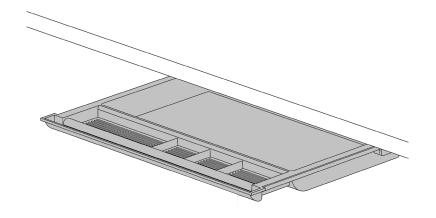
HANG	612 6612	MOBILE
12	1212	1212
612	6612	612
6	66	666
666	6666	6666

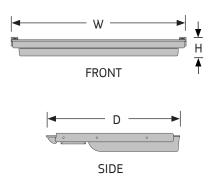
Step 3. Paint Color Code

BK Black

GL Grey Light SmoothNW Neutral White

Product	Description	He	ight	W	idth	De	epth	We	eight
Number	Description	in.	[mm]	in.	[mm]	in.	[mm]	lb.	[kg]
PH12	Ped, hanging file	13 %	346	15	381	18	457	28	12.7
PH1212	Ped, hanging file/file	25 %	651	15	381	18	457	49	22.2
PH612	Ped, hanging box/file	19 %	498	15	381	18	457	41	18.6
PH6612	Ped, hanging box/box/file	25 %	651	15	381	18	457	53	24.0
PH6	Ped, hanging box	7 %	194	15	381	18	457	22	10.0
PH66	Ped, hanging box/box	13 %	346	15	381	18	457	33	15.0
PH666	Ped, hanging box/box/box	19 %	498	15	381	18	457	45	20.4
PH6666	Ped, hanging box/box/box/box	25 %	651	15	381	18	457	55	24.9
PMD1212	Mobile ped, file/file	27 ⅓	694	15	381	22	559	84	38.1
PMD612	Mobile ped, box/file	22 %	568	15	381	22	559	70	31.8
PMD6612	Mobile ped, box/box/file	27 ⅓	694	15	381	22	559	84	38.1
PMD666	Mobile ped, box/box/box	22 %	568	15	381	22	559	75	34.0
PMD6666	Mobile ped, box/box/box/box	27 ⅓	694	15	381	22	559	86	39.0
	• •								





PENCIL DRAWER

- Black plastic drawers provide storage for pencils, pens, office accessories and other small items.
- Drawers mount under Ultra, Work and Peninsula Surfaces.
- · Load capacity 25 lbs.

— NOTES —

» Surfaces are not predrilled for Pencil Drawers.

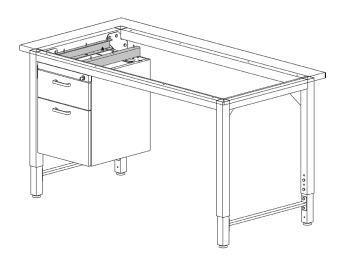
How to Specify

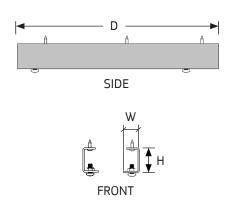
Step 1. Product Number

PD2015BK

Product	Description	Height			Width		Depth		ight
Number	Description	in.	[mm]	in.	[mm]	in.	[mm]	lb.	[kg]
PD2015BK	Pencil drawer	2 1//8	54	21 1/8	537	16 ¼	413	5	2.3

Rev 07/29/14





ACCESSORY MOUNTING BRACKETS

- Accessory Mounting Brackets suspend a Pencil Drawer, Tote Bearer or Hanging Pedestal from the underside of a 4-Legged Table.
- Brackets mount to the bottom of the surface with screws provided in the Accessory Mounting Bracket hardware pack.
- · Load capacity 150 lbs.
- Finish is black.

— NOTES —

» Works on all table depths with Peds, Tote Bearers and Pencil Drawers.

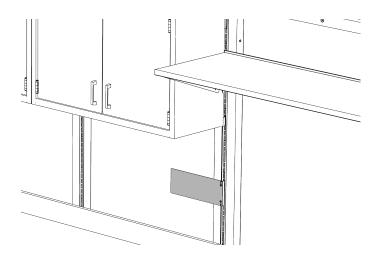
How to Specify

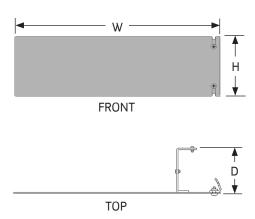
Step 1. Product Number

ASMBBK

Product	escription	H	Height		Width		Depth		ight
Number		in.	[mm]	in.	[mm]	in.	[mm]	lb.	[kg]
ASMBBK	Accessory mounting brackets	2	51	1 1/4	32	16	406	5	2.3

Rev 08/19/14





UTILITY DISPENSER MOUNTING BRACKET

- Utility Dispenser Mounting Bracket provides a secure means of mounting a variety of dispensers or accessory items.
- Dispensers or accessory items may be tek-screwed, hung from the lip or mounted with double-sided tape (not provided).
- · Load capacity 20 lbs.

How to Specify

Step 1. Product Number

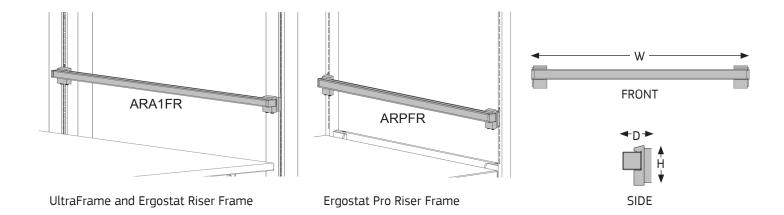
UDMB

Step 2. Paint Color Code

AWArctic WhiteGLGrey Light SmoothASArgent SilverGTGrey Light TextureBKBlackNWNeutral WhiteBTBlack TextureSTSand Texture

Product	Description	Не	Height		Width		Depth		ight
Number	pescription	in.	[mm]	in.	[mm]	in.	[mm]	lb.	[kg]
UDMB	Utility dispenser mounting bracket	4 3/4	121	12 ¾	324	2 ½	64	2	0.9

Rev 04/01/19



ACCESSORY RAILS

- Accessory Rails mount to Ultra Frames, Ergostat and ErgostatPro Riser Frames or directly to a building wall.
- · Provides attachment for Accessory Rail Tools.
- The Rail and brackets are aluminum and the laminate inlay and caps are coordinating gray.
- · Load capacity is 20 lbs. per linear foot.

NOTES —

- » The wall version includes the rail only and mounts directly to the wall.
- » Accessory Rail Tools sold separately; see pages 7.11-7.15.

How to Specify

Step 1. Product Number

ARA1FR UltraFrame & ErgoStat Riser Frame

ARPFR ErgoStat Pro Riser Frame

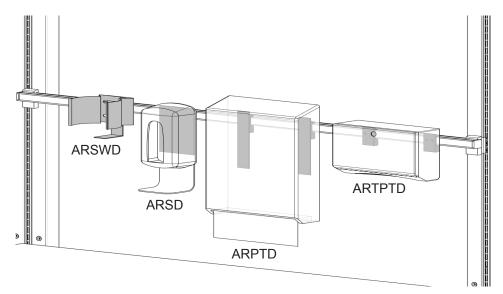
ARWR Wall Mounted

Step 2. Width

 24
 24" wide
 30
 30" wide
 36
 36" wide

 48
 48" wide
 60
 60" wide
 72
 72" wide

Product	Description	Height		Wic	lth	De	pth	Weight	
Number	Description	in.	[mm]	in.	[mm]	in.	[mm]	lb.	[kg]
ARA1FR24	Accessory Rail for Ultra Frame / Ergostat Riser 24W	2 %	65	23 %	608	1	35	2	1
ARA1FR30	Accessory Rail for Ultra Frame / Ergostat Riser 30W	2 %	65	29 %	760	1	35	2 ½	1
ARA1FR36	Accessory Rail for Ultra Frame / Ergostat Riser 36W	2 %	65	35 %	913	1	35	3	1
ARA1FR48	Accessory Rail for Ultra Frame / Ergostat Riser 48W	2 %	65	47 %	1218	1	35	4	2
ARA1FR60	Accessory Rail for Ultra Frame / Ergostat Riser 60W	2 %	65	59 %	1522	1	35	5	2
ARA1FR72	Accessory Rail for Ultra Frame / Ergostat Riser 72W	2 %	65	71 %	1827	1	35	6	3
ARPFR24F	Accessory Rail for Ergostat Pro Riser 24W	2 %	65	23 %	608	1	35	2	1
ARPFR30F	Accessory Rail for Ergostat Pro Riser 30W	2 %	65	29 %	760	1	35	2 ½	1
ARPFR36F	Accessory Rail for Ergostat Pro Riser 36W	2 %	65	35 %	913	1	35	3	1
ARPFR48F	Accessory Rail for Ergostat Pro Riser 48W	2 %	65	47 %	1218	1	35	4	2
ARPFR60F	Accessory Rail for Ergostat Pro Riser 60W	2 %	65	59 %	1522	1	35	5	2
ARPFR72F	Accessory Rail for Ergostat Pro Riser 72W	2 %	65	71 %	1827	1	35	6	3
ARWR24	Accessory Rail for Wall Mount Rail 24W	1 1//8	29	23 %	608	1 1/4	30	2	1
ARWR30	Accessory Rail for Wall Mount Rail 30W	1 1/8	29	29 %	760	1 1/4	30	2	1
ARWR36	Accessory Rail for Wall Mount Rail 36W	1 1/8	29	35 %	913	1 1/4	30	3	1
ARWR48	Accessory Rail for Wall Mount Rail 48W	1 1/8	29	47 %	1218	1 1/4	30	4	2
ARWR60	Accessory Rail for Wall Mount Rail 60W	1 1/8	29	59 %	1522	1 1/4	30	4	2
ARWR72	Accessory Rail for Wall Mount Rail 72W	1 1/8	29	71 %	1827	1 1/4	30	5	2
Rev 05/16/25									



ACCESSORY RAIL DISPENSER BRACKETRY

ARPTD

 Universal Mounting Plates for most owner provided paper towel holders with slotted mounts on the back.

ARSD

• Universal Mounting Plate for most owner provided wide-body soap and sanitize dispensers.

ARTPTD

• Universal Mounting Plate for owner provided half-size trifold paper towel dispensers.

ARSWD

• Universal Mounting Plate with adjustable holder for most brands of sanitizing wipes.

— NOTES —

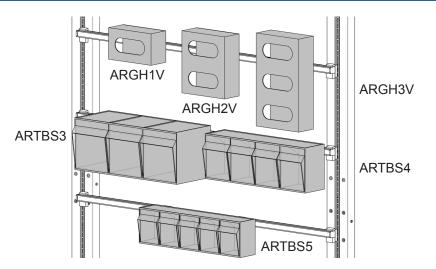
- » This bracketry is a two piece design consisting of an aluminum adapter that attaches to the rail, and a white powder coated plate/holder that supports the dispenser. Hardware is included.
- » The Dispenser Brackets on this page are attached to the Accessory Rails sold separately; see page 7.10. Please contact Symbiote to confirm what owner provided items will fit on these brackets.

How to Specify

Step 1. Product Number

ARPTD ARSD ARTPTD ARSWD

Product Number	Description	Нє	eight	Width		Depth		We	ight
Number	Description	in.	[mm]	in.	[mm]	in.	[mm]	lb.	[kg]
ARPTD	Paper Towel Dispenser Bracket for Accessory Rail	8	203	1 ½	38	3/4	19	1	1/2
ARSD	Soap / Sanitizer Dispenser Bracket for Accessory Rail	7 ½	191	4 ½	114	3/4	19	1	1/2
ARTPTD	Half Size Trifold Paper Towel Dispenser Bracket for Accessory Rail	2 ½	64	1 ½	38	3/4	19	1	1/2
ARSWD	Sanitizing Wipe adjustable Bracket for Accessory Rail	6	152	1/2	127	5	127	2	1
Rev 05/16/2	5								



ACCESSORY RAIL BOXES AND BINS

Glove Box Holders

- · Provides side, slide in loading of glove boxes and or other PPE.
- · The holder is made of heavy-duty acrylic.

ARGH1H Glove Box Holder One Box Horizontal

ARGH2H Glove Box Holder Two Box Horizontal

ARGH3H Glove Box Holder Three Box Horizontal

ARGH1V Glove Box Holder One Box Vertical (shown above)

ARGH2V Glove Box Holder Two Box Vertical (shown above)

ARGH3V Glove Box Holder Three Box Vertical (shown above)

Tilt Out Bins

- · Provides easy access to contents stored in the bin.
- The outside of the bin is white with clear plastic bins so you can see the contents of each bin.

ARTBS3 Tilt Out Bins - 3 bins

ARTBS4 Tilt Out Bins - 4 bins

ARTBS5 Tilt Out Bins - 5 bins

NOTES —

- » The inside dimension of each glove holder compartment is 5.375" x 9.75" x 3.75"d.
- » The Bins and Boxes on this page include the box/bin and brackets to attach to the Accessory Rails, sold separately; see page 7.10.

How to Specify

Step 1. Product Number ARGH1H ARGH2H

ARGH3H

ARGH1V

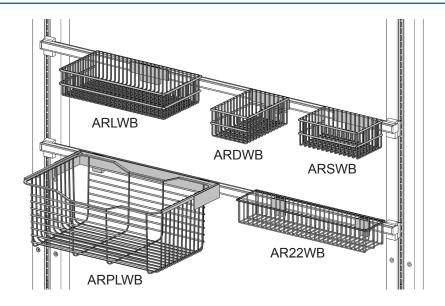
ARGH2V ARGH3V

ARTBS3

ARTBS4

ARTBS5

Product	Description	Height		Width		Depth		Weight	
Number	Description	in.	[mm]	in.	[mm]	in.	[mm]	lb.	[kg]
ARGH1H	Glove Holder One Box Horizontal for Accessory Rail	10	254	5 ¾	146	5	127	1	1/2
ARGH2H	Glove Holder Two Box Horizontal for Accessory Rail	10	254	11 %	289	5	127	2	1
ARGH3H	Glove Holder Three Box Horizontal for Accessory Rail	10	254	18 ¾	476	5	127	3	1 ½
ARGH1V	Glove Holder One Box Vertical for Accessory Rail	5 3/4	146	10	254	5	127	1	1/2
ARGH2V	Glove Holder Two Box Vertical for Accessory Rail	11 %	289	10	254	5	127	2	1
ARGH3V	Glove Holder Three Box Vertical for Accessory Rail	18 ¾	476	10	254	5	127	3	1 ½
ARTBS3	Tilt Out Bin Rail - 3 bins for Accessory Rail	9 ½	241	24	610	9 ½	241	3	1 ½
ARTBS4	Tilt Out Bin Rail - 4 bins for Accessory Rail	8 1/4	210	23 ½	597	5 ½	140	4	2
ARTBS5	Tilt Out Bin Rail - 5 bins for Accessory Rail	6 ½	165	23 ¾	603	4 1/4	108	4	2
Rev 05/16/2	5								



ACCESSORY RAILS BASKETS

ARLWB	Large Wire Baskets for Accessory Rail (load capacity 10 lbs.)
ARDWB	Deeper Wire Basket (load capacity 5 lbs.)
ARSWB	Wider Wire Basket (load capacity 5 lbs.)
ARPLWB	Pull Out Wire Basket (load capacity 10 lbs.)
AR22WB	Wide Wire Baskets (load capacity 10 lbs.)

NOTES —

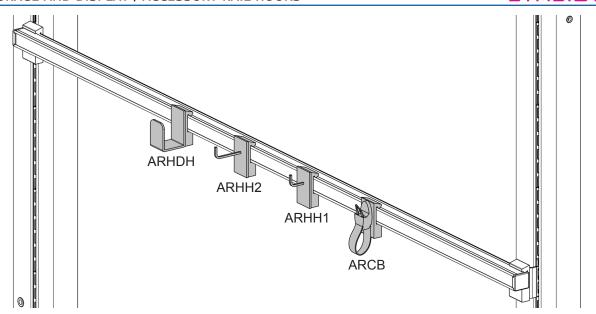
- » The Baskets are coated in a white plastic.
- » The Wire Baskets on this page are designed to attach to the Accessory Rails sold separately, see page 7.10.

How to Specify

Step 1. Product Number

ARLWB ARDWB ARSWB ARPLWB AR22WB

Product	Description	Height		Width		Depth		Weight	
Number	Description	in.	[mm]	in.	[mm]	in.	[mm]	lb.	[kg]
ARLWB	Large Wire Baskets for Accessory Rail	4	102	18	457	10	254	4	2
ARDWB	Deeper Wire Basket (load capacity 5 lbs.)	4 1/4	108	7	178	10	254	3	1 ½
ARSWB	Wider Wire Basket (load capacity 5 lbs.)	4 1/4	108	10	254	7	178	3	1 ½
ARPLWB	Pull-out Wire Basket for Accessory Rail	10	254	23	584	15 ½	394	6	3
AR22WB	22" Wide Wire Basket for Accessory Rail	3 ⅓	89	22	559	5	127	4	2
Rev 05/16/2	5								



ACCESSORY RAILS HOOKS

ARHDH Heavy Duty U-hook ARHH1 Metal Wire Hook, 1" ARHH2 Metal Wire Hook, 2"

ARCB Cord Bundler with ABS antimicrobial plastic adapter, slide action loop and clip to hold wires or cords

How to Specify

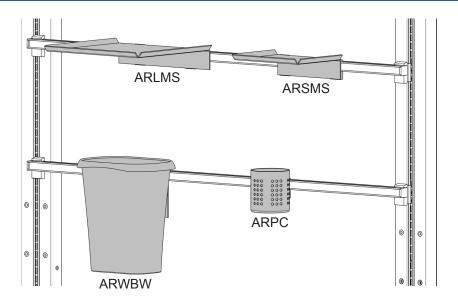
Step 1. Product Number

ARHDH ARHH1 ARHH2 ARCB

— NOTES —

 $\ensuremath{\text{w}}$ The Hooks on this page attach to the Accessory Rails sold separately; see page 7.10.

Product	Description	Height		Width		Depth		Weight	
Number	Description	in.	[mm]	in.	[mm]	in.	[mm]	lb.	[kg]
ARHDH	Heavy Duty Hook for Accessory Rail	1 ½	38	1 ½	38	1 ¾	44	1/2	1/4
ARHH1	One Inch Hook for Accessory Rail	2 ½	64	1 ½	38	1	25	1	1/2
ARHH2	Two Inch Hook for Accessory Rail	2 ½	64	1 ½	38	2	51	1	1/2
ARCB	Cord Bundler for Accessory Rail	3 ½	89	1 ½	38	3/4	19	1/2	1/4
Rev 05/16/25									



ACCESSORY RAIL SHELVES AND ORGANIZATIONAL TOOLS

ARSMS Small Shelf. Metal with antimicrobial (AMF) powder coat painted finish, includes 0.75" lip on 3 sides

ARLMS Large Shelf. Metal with antimicrobial (AMF) powder coat

painted finish, includes 0.75" lip on 3 sides

ARWBW Waste Basket. Mounting Plate with 12 qt. Rubbermaid

waste basket

ARPC Pen Cup, White Powder Coated

How to Specify

Step 1. Product Number

ARSMS ARLMS ARWBW ARPC

NOTES —

» The Shelves and Organizational Tools on this page attach to the Accessory Rails sold separately; see page 7.10.

Product	Description	He	Height		Width		Depth		Weight	
Number	Description	in.	[mm]	in.	[mm]	in.	[mm]	lb.	[kg]	
ARSMS	Small Shelf for Accessory Rail	3/4	19	10	254	8	203	3	1 ½	
ARLMS	Large Shelf for Accessory Rail	3/4	19	14 ½	368	13 ½	343	4	2	
ARWBW	Waste Basket for Accessory Rail	13 ½	343	12 ¼	311	9 ¼	235	2	1	
ARPC	Pen Cup for Accessory Rail	4 3/4	121			5 %	137	1 ½	3/4	
Rev 05/16/25										