

AGRICULTURAL LABS



Modular lab furniture supports multiple agricultural processes that educate, connect and empower people in lab spaces.

Every project is custom fitted to maximize work areas and work styles. Symbiote furniture and components are easily assembled, modified and moved as needed.

SHELVING



Multi-Function Shelf

Flat or sloped postion



Bookend Shelf

Side supports

FEATURES

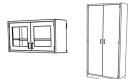
- Surface materials include Phenolic, Stainless Steel, Chemsurf® Laminate and Epoxy Resin.
- · Locks on cabinets can be keyed alike.
- · Multiple electric and data options.

STORAGE ____



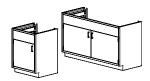
Cabinets

- · Suspended, mobile and base
- · Multiple configurations/sizes



Wall and Floor Cabinets

Glass or solid doors



Sink Base Cabinets

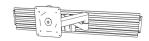
Multiple configurations/sizes

UTILITIES _



Akro Bins

• Comes in a (5) pack



Monitor Arm on Slawall Rail

Double, single and pivot joint



Totes

• A, B, C sizes



Drainboard

· A, B, C sizes



UltraFrame Lab System

- Vertical Utility Chase with gas and air ball valves
- 80" Ultra Frame supports 1,000 pounds per side, evenly distributed
- · Lab Legs with Lab Leg Panels; casters or glides
- · Electric and Data Distributors; inset or face-mount
- · Mobile lab cabinets in multiple sizes